SCOR Global P&C January renewal results:

A performance that confirms the strength of its business model in a challenging environment

10 February 2015



Notice

Certain statements contained in this presentation are forward-looking statements, of necessity provisional, that are based on risks and uncertainties that could cause actual results, performance or events to differ materially from those in such statements. Undue reliance should not be placed on such statements because by their nature they are subject to known and unknown risks and uncertainties.

As a result of the extreme and unprecedented volatility and disruption related to the financial crisis, SCOR is exposed to significant financial, capital market and other risks, including movements in interest rates, credit spreads, equity prices, currency movements, changes in government or regulatory practices, changes in rating agency policies or practices, and the lowering or loss of financial strength or other ratings.

Additional information regarding risks and uncertainties is set forth in the 2013 reference document filed on 5 March 2014 under number D.14-0117 with the French Autorité des Marchés Financiers (AMF) (the "Document de Référence") and posted on SCOR SE's website www.scor.com. SCOR undertakes no obligation to publicly update or revise any of these forward looking statements, whether to reflect new information, future events or circumstances or otherwise. Please refer to the section Notice of page 2 of the Document de Référence. The 2014 Document de Référence will be registered with the AMF and published shortly.

All figures in this presentation are unaudited and on an underwriting year basis, unless otherwise specified. Numbers presented throughout this report may not add up precisely to the totals in the tables and text. Percentages and percent changes are calculated on complete figures (including decimals); therefore the presentation might contain immaterial differences in sums and percentages and between slides due to rounding.

This presentation serves information purposes only and does not constitute or form part of an offer or solicitation to acquire, subscribe to or dispose of, any of the securities of SCOR.

Forward Looking Statements. SCOR does not communicate "profit forecasts" in the sense of Article 2 of (EC) Regulation n°809/2004 of the European Commission. Thus, any forward-looking statements contained in this communication should not be held as corresponding to such profit forecasts. Information in this communication may include "forward-looking statements", including but not limited to statements that are predictions of or indicate future events, trends, plans or objectives, based on certain assumptions and include any statement which does not directly relate to a historical fact or current fact. Forward-looking statements are typically identified by words or phrases such as, without limitation, "anticipate", "assume", "believe", "continue", "estimate", "expect", "foresee", "intend", "may increase" and "may fluctuate" and similar expressions or by future or conditional verbs such as, without limitations, "will", "should", "would" and "could." Undue reliance should not be placed on such statements, because, by their nature, they are subject to known and unknown risks, uncertainties and other factors, which may cause actual results, on the one hand, to differ from any results expressed or implied by the present communication, on the other hand.



A performance that confirms the strength of SCOR Global P&C's business model in a challenging environment

- 1 SCOR Global P&C outperforms the market
- 2 Solid January renewal results in a challenging market environment
- 3 SCOR Global P&C 2015 Outlook



At the January 2015 renewals, SGPC has maintained quasi-stable expected technical profitability

Cohesive organisation + Strong Franchise + Active portfolio management

- SGPC outperforms in a challenging environment, confirming the strength of its business model
- SGPC maintains quasi-stable expected technical profitability
- January renewals confirm "Optimal Dynamics" profitability assumption (normalized net combined ratio at 94%)

Key figures

- **□ Pricing:** 0.7%
- ☐ **Growth**¹⁾: + 2.4%
- □ Positive impact of portfolio management actions of 0.3pp on the gross underwriting ratio

SCOR Global P&C optimizes growth within the constraints of its two targets: profitability and solvency



2015 January renewal results highlight SCOR Global P&C's strong competitive positioning in an increasingly challenging market

SGPC outperforms in a challenging environment, confirming the strength of its business model

- Strong renewals demonstrating the quality and the depth of the SGPC franchise and the efficiency of its client-centric approach, supported by its Treaty P&C / Specialty Lines matrix structure
- ☐ Improved relative position in a very competitive market, where leaders capable of offering terms & conditions in all lines and all geographies increase their advantage
- Focus on technical profitability, with intensified active portfolio management actions that have had a positive impact on the expected gross underwriting ratio of ~0.3 pp

SGPC maintains quasi-stable expected technical profitability

- Overall pricing decreases by just 0.7%, thanks to a well diversified portfolio that benefits from a strong exposure to healthier P&C primary insurance markets, through a largely proportional book of business
- Quasi-stable gross technical profitability: The expected gross underwriting ratio increases by just 0.2 pp, while the expected return on allocated capital decreases by ∼1 pp, partly driven by the low interest rate environment
- □ Contained loosening of Terms & Conditions, mainly affecting hour and aggregation clauses: SGPC being perceived as one of the most disciplined and technical reinsurers during these renewals
- □ +2.4% overall premium growth¹): +0.9% in Treaty P&C and +6.5% in Specialty Lines

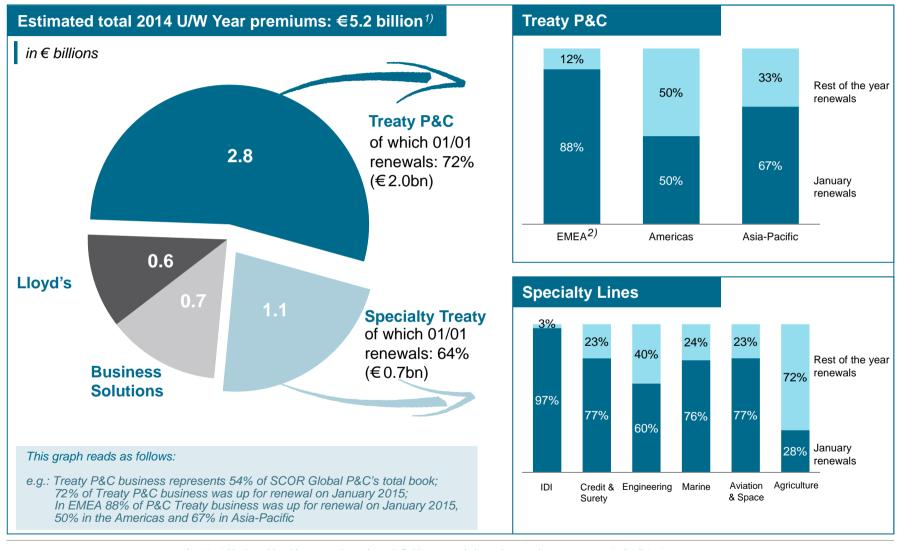
January renewals confirm "Optimal Dynamics'" profitability assumption

☐ On-track development of "Optimal Dynamics" business initiatives:

- US client-focused initiative, with selected growth on targeted cedants
- Lloyd's platform, with the successful development of The Channel Syndicate
- Emerging markets, with a further expansion towards Asia thanks to SGPC's strong local footprint
- SCOR Business Solutions, with the widening of the product offering, notably towards captives
- □ Confirmation of "Optimal Dynamics" normalized net combined ratio assumption of 94%, while the improved retrocession coverage provides additional comfort on the annual 7% Cat budget



Business up for renewal in January: 70% of total SCOR Global P&C Treaty and Specialty Line premiums

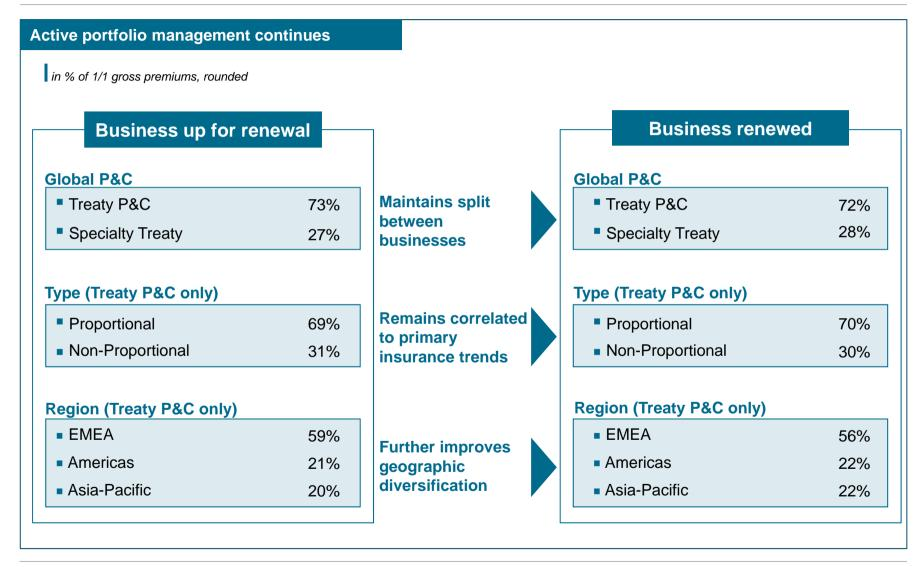




^{1) 2014} Underwriting Year premiums (see definitions page), based on exchange rates at 31/12/2014

²⁾ Europe, Middle East and Africa

The structure of SCOR Global P&C's portfolio remains broadly stable



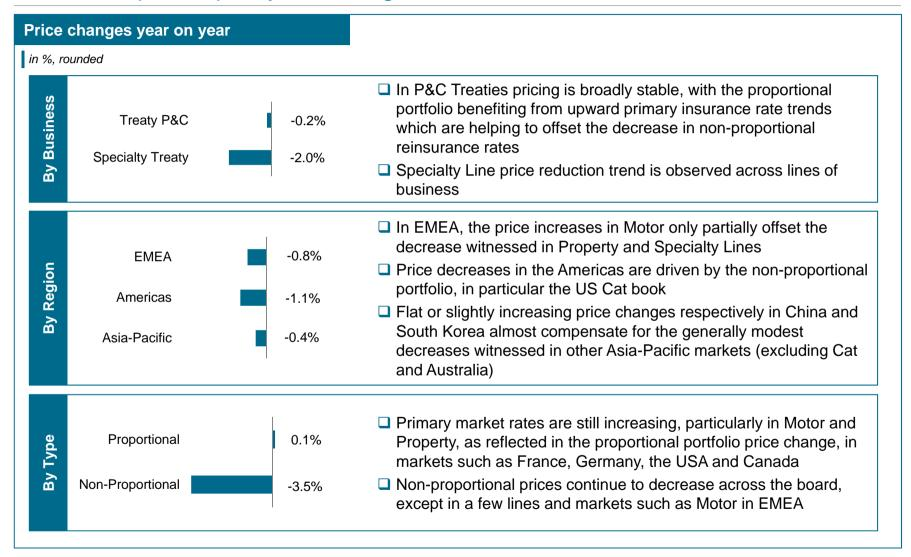


A performance that confirms the strength of SCOR Global P&C's business model in a challenging environment

- 1 SCOR Global P&C outperforms the market
- 2 Solid January renewal results in a challenging market environment
 - 2.1 Treaty P&C
 - 2.2 Specialty Lines & SCOR Business Solutions
- 3 SCOR Global P&C 2015 Outlook

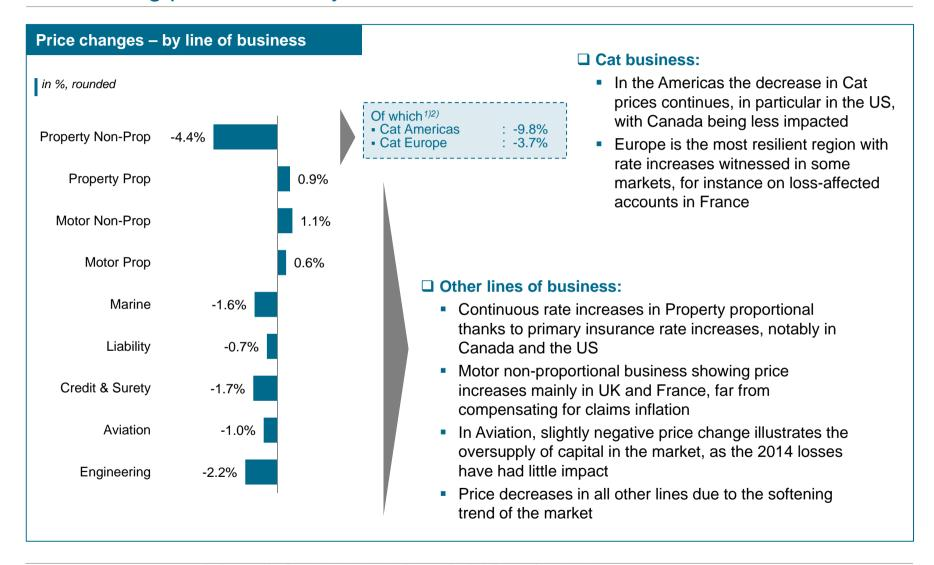


Overall risk adjusted pricing is down by 0.7%, with upward primary insurance prices partly offsetting reinsurance rate decreases





Contrasting price trends by line of business

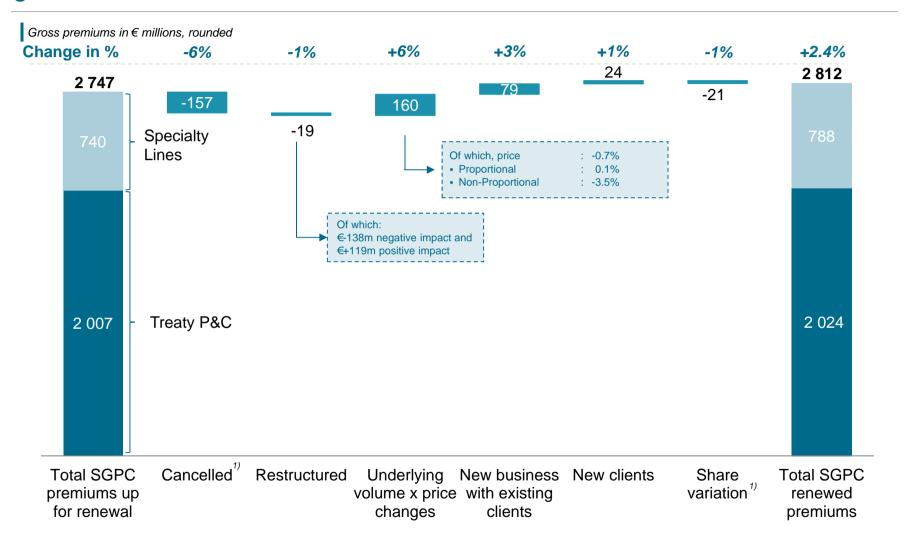




¹⁾ Property Non-Prop also includes other Property Per Risk Excess of Loss business

²⁾ In Asia-Pacific the price decrease of -10.9% for Nat Cat is not representative, because it is based on a very limited premium volume and mostly reflects the Australian market price adjustment at the end of the post-Christchurch payback period
All percentages based on weighted averages per segments and overall on premium volumes

SCOR Global P&C January 2015 renewals: overall premium growth of +2.4%



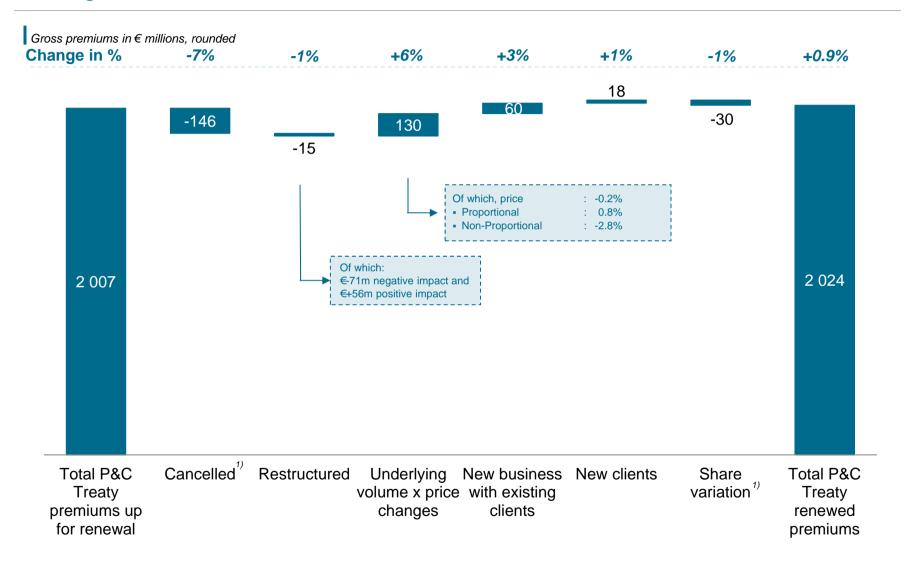


A performance that confirms the strength of SCOR Global P&C's business model in a challenging environment

- 1 SCOR Global P&C outperforms the market
- 2 Solid January renewal results in a challenging market environment
 - 2.1 Treaty P&C
 - 2.2 Specialty Lines & SCOR Business Solutions
- 3 SCOR Global P&C 2015 Outlook

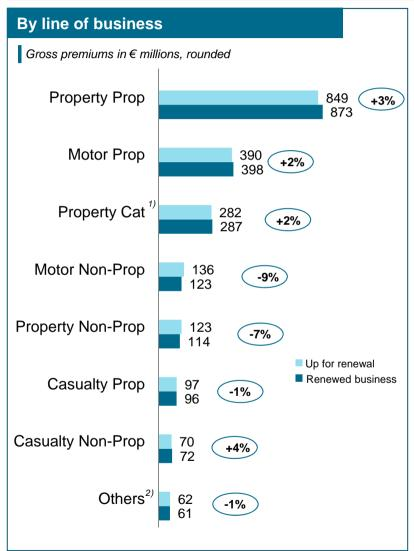


Treaty P&C: Limited profitable growth under even more active portfolio management





Treaty P&C book: Proportional property business continues to be the key driver of the portfolio...



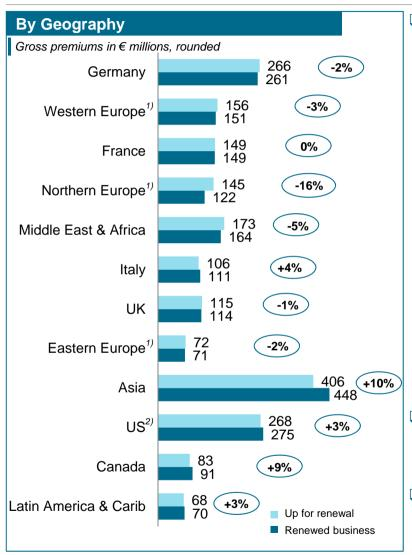
- □ Property Proportional: Increased premiums in Asia and in the US compensate for decreases in several other areas due to the softening market environment, which has led to the voluntary cancellation of certain accounts, particularly in EMEA
- Motor Proportional: Cancellation of several accounts in EMEA due to inadequate conditions, offset by underlying premium growth of existing accounts, leading to an overall slight premium increase
- □ Property Cat: Slight premium increase thanks in particular to new participations with Global Clients as part of the "Optimal Dynamics" initiative. Although hours clauses were relaxed to increase the number of hours, SGPC successfully resisted broader loosening of terms, notably in the allowances for aggregation of events in non-proportional contracts
- Motor Non-Proportional: Increasingly challenging renewals in France and the UK (main portfolios up for renewal) on the pricing side, with SGPC's disciplined approach leading to a decrease in premiums
- □ Property Non-Proportional: Decreasing premiums due to reinsurance rates under pressure and a restructured program in Asia Pacific
- □ Casualty: Selective growth in the US offset by a premium decrease in EMEA, leading to an overall stable premium income



¹⁾ Includes ~ € 17 million regional US Cat premiums renewed in 2015, underwritten by Specialty Treaty on behalf of Treaty P&C

Includes Personal Accident, Special Risks and Workers' Compensation

...with active portfolio management, particularly in EMEA



□ EMEA

- Germany: Share increases and new business partially compensate for cancellations and reduced cessions
- Western Europe: Slight decrease mainly due to program restructurings
- France: Reduced premiums in Motor NP stemming from decreased lines on some programs due to terms and conditions not offset by some rates increases on loss-affected Cat programs
- Northern Europe: Significant decrease in premiums due to active portfolio management with large clients
- Middle East and Africa: Slight decrease due to deliberate cancellation of major programs, except in South Africa
- Italy: Top line increase thanks to increased shares with existing clients more than compensating for portfolio management actions
- UK: One of the most competitive renewals translated into a broadly stable top line, with several contracts cancelled (Motor NP and Cat) due to insufficient terms, only partly offset by new business
- Eastern Europe: Slightly decreasing premiums in most markets, but SGPC's position remains strong
- Asia: SGPC's strong franchise continues to bear fruit as the renewals translate into significant growth in most markets, with the large quota-share deals being renewed and strong renewals with Global Clients. Terms & Conditions remained stable
- Americas: Growth stemming from the US and Canada, where SGPC has selectively written new business

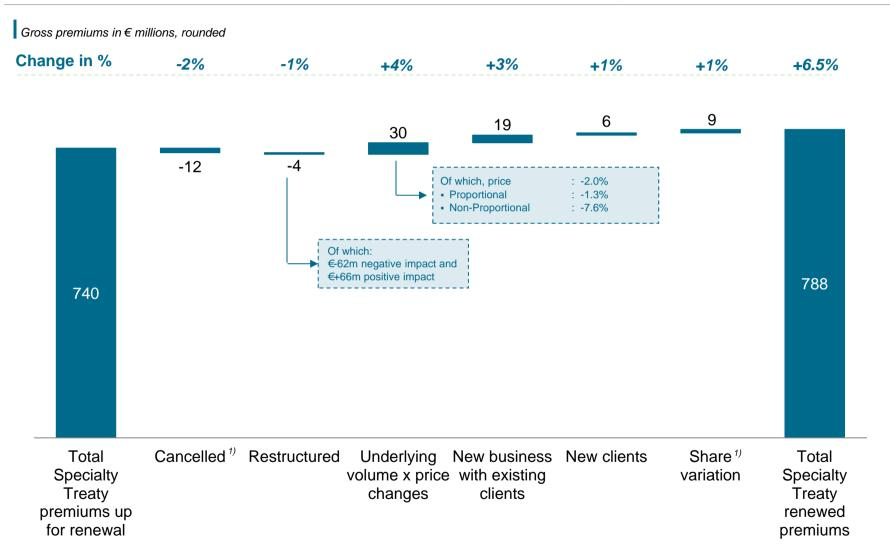


A performance that confirms the strength of SCOR Global P&C's business model in a challenging environment

- 1 SCOR Global P&C outperforms the market
- 2 Solid January renewal results in a challenging market environment
 - 2.1 Treaty P&C
 - 2.2 Specialty Lines & SCOR Business Solutions
- 3 SCOR Global P&C 2015 Outlook

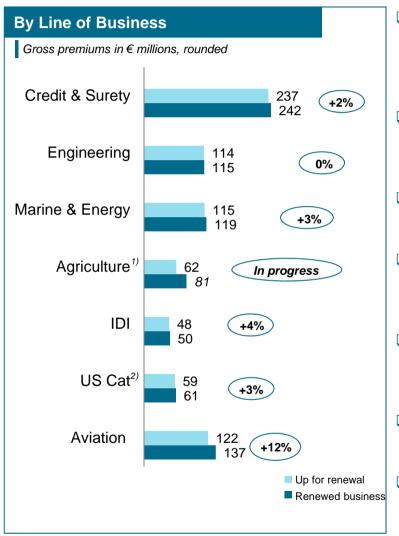


Specialty Treaty premium growth driven by underlying volume growth of the proportional book and new business with existing clients...





... split evenly between the various Lines of Business



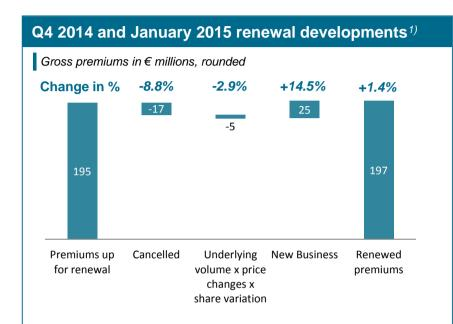
- □ Credit & Surety: Continuous increase in retention from several of the largest cedants was compensated by new clients in the UK and Middle East, as well as increased cessions and shares with selected large cedants
- Engineering: Competitive renewals that led to share reductions in large international accounts compensated by premium increases in local business
- Marine & Energy: Thanks to good signings an increase in the top line is expected
- Agriculture: With the renewals being late as usual, significant growth is expected thanks to an increased share for a large emerging market
- □ IDI (Inherent Defects Insurance): Premium increase despite low building construction activity, particularly in France, notably thanks to strong renewals with Global Clients
- □ US Cat: Increased top line thanks to successful renewals with Global Clients, most of the time with preferential terms
- Aviation: Underlying growth reflecting aviation partnerships' business plans



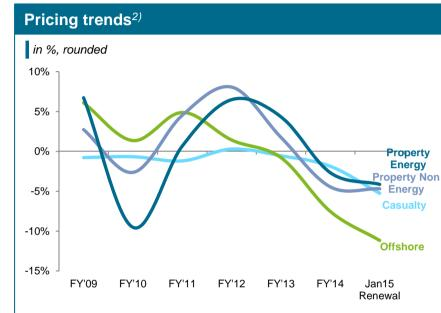
⁾ Preliminary estimate as January renewal negotiations are ongoing and are not yet finalized

²⁾ Includes ~ € 17 million regional US cat premiums renewed in 2015, underwritten by Specialty Treaty on behalf of Treaty P&C All numbers at constant exchange rates, as at December 31, 2014

SCOR Business Solutions manages to remain a market of choice in the selected Industry segments and Lines of Business defined in the strategic plan



- □ The market continues to be characterized by abundant capacity for large Corporate Risks in all Lines of Business with increasing weight of regional/local markets in the placements, hence the importance of operating with worldwide cover thanks to a network such as SCOR Business Solutions
- ☐ Within the framework of the ultimate profitability targets per segment and overall, SCOR Business Solutions manages to grow its portfolio by implementing the initiatives launched as part of "Optimal Dynamics" and by seeking to widen its offer of products and solutions



- □ Prices decrease by 4.2% on weighted average, for business renewed since October 2014, illustrating the general softening market conditions of Large Corporate risks
- □ Terms and Conditions remain stable overall (sublimitations, exclusions, etc.), hence without material impact on risk exposures



¹⁾ Sample of analyzed contracts with an inception date from October 1, 2014 to January 1, 2015

Weighted average annual pricing change of the SBS renewed portfolio All definitions can be found in the appendix

A performance that confirms the strength of SCOR Global P&C's business model in a challenging environment

- 1 SCOR Global P&C outperforms the market
- 2 Solid January renewal results in a challenging market environment
- 3 SCOR Global P&C 2015 Outlook



SCOR Global P&C optimizes growth within the constraints of its two targets: profitability and solvency

- The January 2015 renewals confirmed the increasingly difficult reinsurance market. In this environment, SCOR Global P&C focused on profitability while selectively growing its book of business
 With a strong business model, a longstanding, robust and cohesive organizational structure, SCOR Global P&C confirmed its Tier 1 positioning, efficiently leveraging its Treaty P&C / Specialty Lines matrix structure
 Thanks to its active portfolio management, the expected technical profitability of the January renewals book is quasi-stable compared to 2014, and the "Optimal Dynamics" profitability assumption is confirmed
- SCOR Global P&C is confident in its ability to profitably expand its footprint further in an increasingly competitive environment
- **□** Profitability:
 - 94% normalized net combined ratio assumption confirmed for the 2nd year of the "Optimal Dynamics" strategic plan
- ☐ Growth:
 - 2015 premiums are expected to reach around
 € 5.3 billion
 - SCOR Global P&C optimizes growth within the constraints of its two targets: profitability and solvency

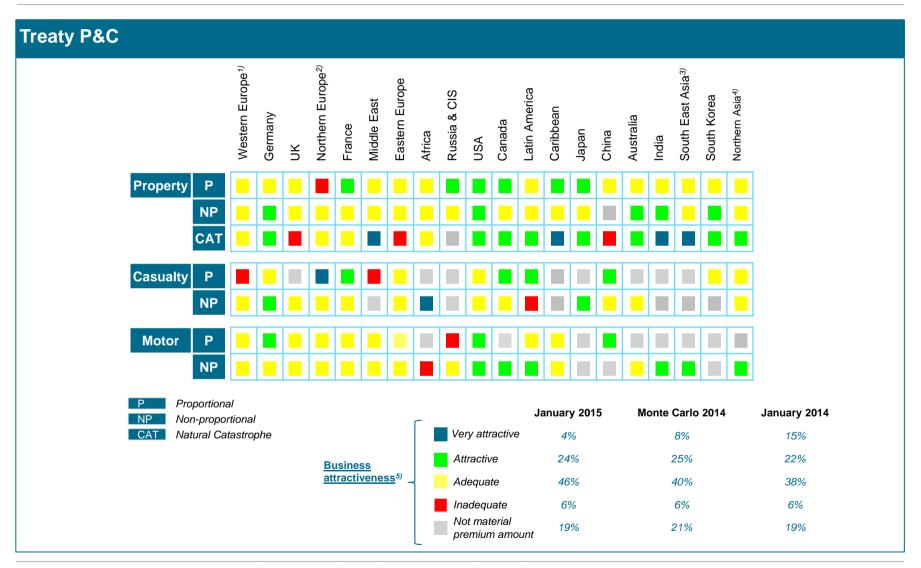
In € billions (rounded)	2015 January renewals	2015 full year estimates
Treaty P&C	2.0	
Specialty	0.8	4.6
Lloyd's	0.6	
Business Solutions	0.2	0.7
SCOR Global P&C	3.6	5.3



Appendix



SGPC's assessment of current segment attractiveness, based on the profitability of its own book (1/2)





Western Europe: Austria, Cyprus, Greece, Italy, Malta, Portugal, Spain, Switzerland

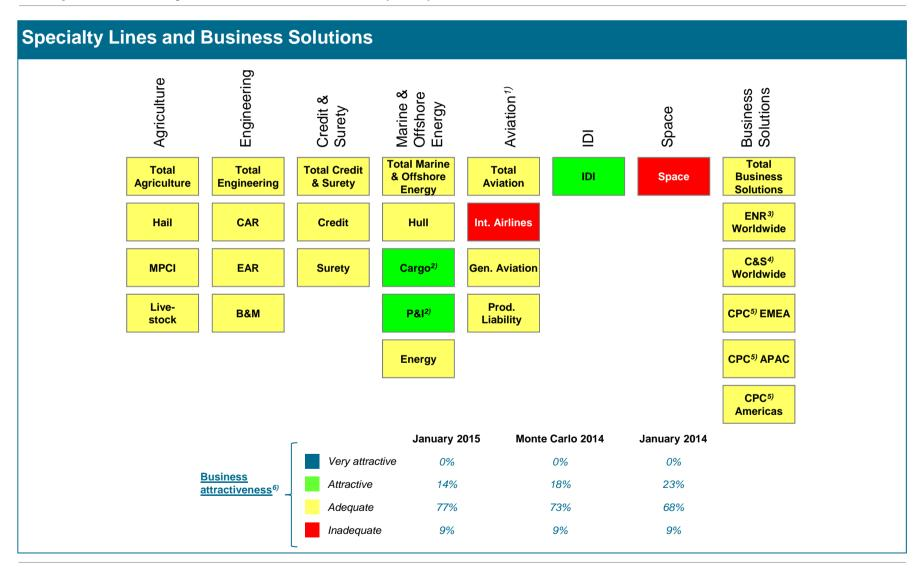
²⁾ Northern Europe: Belgium, Luxembourg, The Netherlands, Scandinavia

³⁾ South East Asia: Indonesia, Malaysia, Singapore, Thailand

⁴⁾ Northern Asia: Hong Kong, Philippines, Taiwan, Vietnam

⁵⁾ Percentages are based on the number of segments in each category, not taking into account the respective segments' premium volume

SGPC's assessment of current segment attractiveness, based on the profitability of its own book (2/2)





¹⁾ Including GAUM

²⁾ Mainly non-proportional business

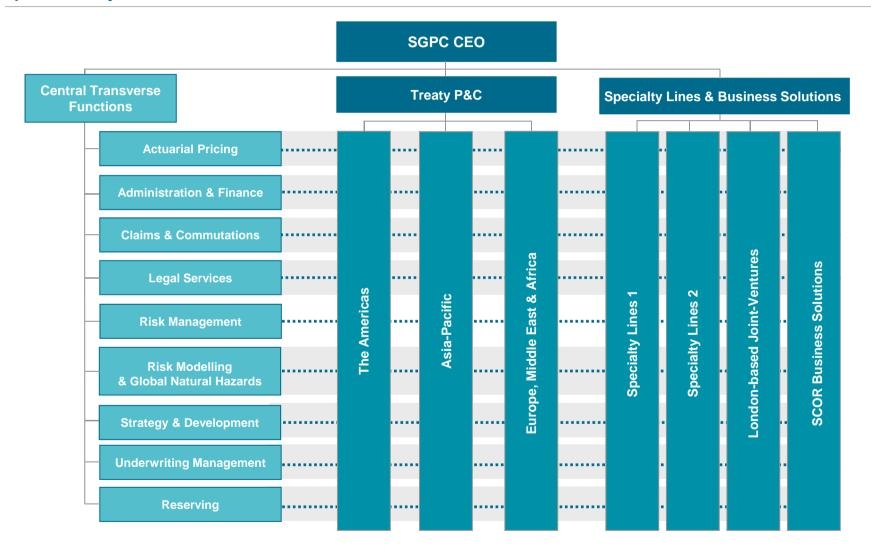
Global P&C 3) Energy and Natural Resources Property & Casualty (Energy Onshore + Offshore & Mines & Power)

⁴⁾ Construction and Specialties (Professional Indemnity & Captives protection)

⁵⁾ Corporate Property & Casualty (large industrial & commercial risks)

⁶⁾ Percentages are based on the number of segments in each category, not taking into account the respective segments' premium volume

An integrated business model with a matrix structure combining proximity to clients and transverse functions





SCOR Business Solutions: General P&C. Construction & Specialties, Energy & Natural Resources

Definitions

B&M: Boiler & Machinery
Cancelled/restructured: client or SCOR decided to cancel the business/programs and/or to change their programs (e.g. from proportional to non-proportional)
CAR: Contractors All Risks
EAR: Erection All Risks
Gross written premiums: actual and estimated premiums, expressed using Calendar Year-to-Date average foreign exchange rates at each quarter reporting, to be received for the period from the ceding companies. Gross written premiums represent the turnover for the accounting period
IDI: Inherent Defects Insurance (Decennial)
MPCI: Multi Peril Crop Insurance
New business with existing clients: existing client decided to place new business/programs with SCOR (i.e. new to SCOR or new as such) and/or to change their programmes (e.g. from proportional to non-proportional)
P&I: Protection & Indemnity
Price change: "price change" defined as movement in price per unit of exposure. Therefore for most products, where the exposure unit is a monetary amount, the price movement is net of general inflation. By definition, changes in commissions are not considered as price changes
Share variation: client or SCOR decided to reduce or increase the share participation (e.g. SCOR increases share with client X from 10% to 20%)
Underlying volume x price changes: combined effect of variations in underlying primary volume, in exposures and/or in rates (= ceded EGPI change for existing clients)
Underwriting Ratio : on an underwriting year basis, the sum of the gross loss ratio and the acquisition cost ratio (cedant's commission and brokerage ratios). Administration costs must be added to get the Combined Ratio
2014 Underwriting year premiums: SGPC premiums for contracts incepting between January 2014 and December 2014, expressed at December 31, 2014 closing exchange rates

