SCOR Global P&C delivers solid January renewal results

Renewals in line with projections released at Monte Carlo 2013 and with the Optimal Dynamics assumptions

5 February 2014



Notice

Certain statements contained in this presentation are forward-looking statements, of necessity provisional, that are based on risks and uncertainties that could cause actual results, performance or events to differ materially from those in such statements. Undue reliance should not be placed on such statements because by their nature they are subject to known and unknown risks and uncertainties.

As a result of the extreme and unprecedented volatility and disruption related to the financial crisis, SCOR is exposed to significant financial, capital market and other risks, including movements in interest rates, credit spreads, equity prices, currency movements, changes in government or regulatory practices, changes in rating agency policies or practices, and the lowering or loss of financial strength or other ratings.

Additional information regarding risks and uncertainties is set forth in the 2012 reference document filed on 6 March 2013 under number D.13-0106 with the French Autorité des Marchés Financiers (AMF) (the "Document de Référence") and posted on SCOR SE's website www.scor.com. SCOR undertakes no obligation to publicly update or revise any of these forward looking statements, whether to reflect new information, future events or circumstances or otherwise. Please refer to the section Notice of page 2 of the Document de Référence. The 2013 Document de Référence will be registered with the AMF and published shortly.

All figures in this presentation are unaudited and on an underwriting year basis, unless otherwise specified. Numbers presented throughout this report may not add up precisely to the totals in the tables and text. Percentages and percent changes are calculated on complete figures (including decimals); therefore the presentation might contain immaterial differences in sums and percentages and between slides due to rounding.

This presentation serves information purposes only and does not constitute or form part of an offer or solicitation to acquire, subscribe to or dispose of, any of the securities of SCOR.

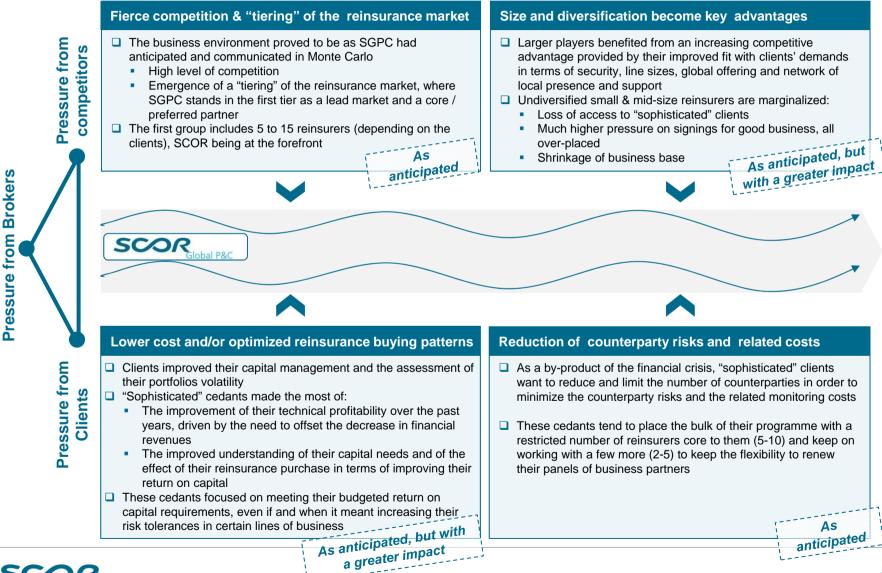
Forward Looking Statements. SCOR does not communicate "profit forecasts" in the sense of Article 2 of (EC) Regulation n°809/2004 of the European Commission. Thus, any forward-looking statements contained in this communication should not be held as corresponding to such profit forecasts. Information in this communication may include "forward-looking statements", including but not limited to statements that are predictions of or indicate future events, trends, plans or objectives, based on certain assumptions and include any statement which does not directly relate to a historical fact or current fact. Forward-looking statements are typically identified by words or phrases such as, without limitation, "anticipate", "assume", "believe", "continue", "estimate", "expect", "foresee", "intend", "may increase" and "may fluctuate" and similar expressions or by future or conditional verbs such as, without limitations, "will", "should", "would" and "could." Undue reliance should not be placed on such statements, because, by their nature, they are subject to known and unknown risks, uncertainties and other factors, which may cause actual results, on the one hand, to differ from any results expressed or implied by the present communication, on the other hand.



- 1 SCOR delivers solid 1/1 renewal results
- 2 Solid January renewal results in line with the "Optimal Dynamics" plan
- 3 SCOR Global P&C 2014 Outlook



SGPC delivers strong January 2014 renewals, adapting to reinsurance buying patterns and despite pressure from brokers



SCOR Global P&C manages to further improve its market position in an increasingly discriminating market

Having booked +8% gross written premium growth¹) for the full year 2013, to €4.85bn²), SCOR Global P&C manages to grow gross premiums by +5% during January 2014 renewals

Diversification and ability to lead are key success factors in an increasingly selective market

- As announced in Monte Carlo, SCOR Global P&C continues to see a tiering of the reinsurance market, as insurers increasingly transact with a reducing number of reinsurers
- Market conditions are increasingly discriminating: widening the gap between leaders and followers, as well as between multi-liners and narrower players
- □ SCOR's diversified book, combined franchise of Treaty P&C and Specialty Lines and leadership abilities are key drivers for differentiation, with the global insurers' initiative bearing fruit and showing growth despite restructuring and increased retentions

Sound premium growth while maintaining expected net technical profitability stable

- □ +5% overall premium growth³⁾: +6% in Treaty P&C and +4% in Specialty Treaty
- □ Overall pricing is quasi-stable at 0.2%, with variations in primary insurance prices largely compensating those of reinsurance prices. Terms and conditions under pressure but not materially deteriorating
- Broadly stable profitability on a net basis: stable expected return on allocated capital, while the expected gross underwriting ratio increases by 0.9%, which is almost neutralized on a net basis thanks to the savings made on the retrocession costs: for 2014, the net combined ratio is expected to remain flat compared to 2013

Renewal results are in line with "Optimal Dynamics" assumptions

☐ Business growth assumptions:

- Reinsurance: The 5% growth³⁾ is broadly in line with Optimal Dynamics strategic plan assumptions, excluding initiatives due to be implemented over the 3 years of the Plan
- Lloyd's: The platform is building as expected for both the Channel 2015 Syndicate and the Lloyd's capital provision business
- SCOR Business Solutions: growth in line with expectations, driven by specialty sectors and lines of business
- Retrocession programme put in place according to plans, at better than expected terms and slightly improved coverage, leading to a 0.6% expected positive impact on the net combined ratio

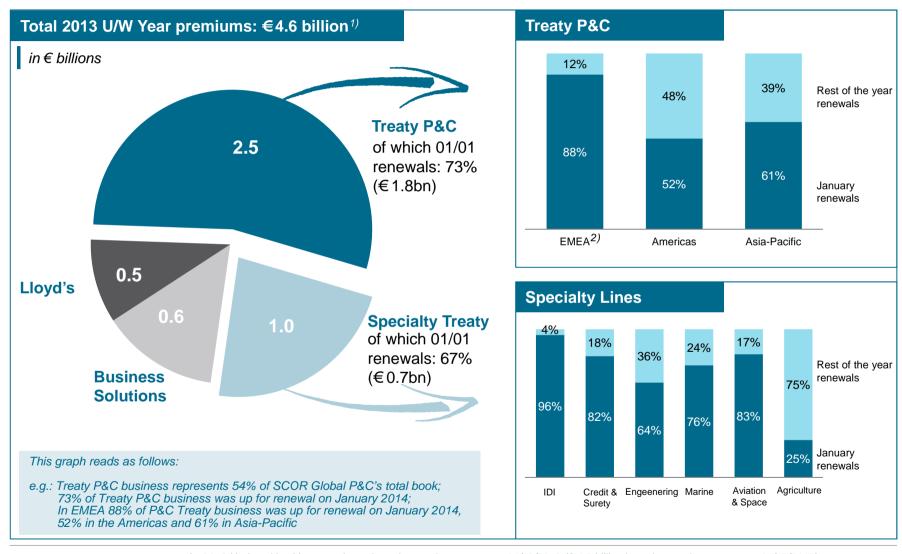


¹⁾ Unaudited and at constant exchange rates used for accounting year reporting (i.e. for 2013 growth rate, at the average rate for 2012). Growth at current exchange rates is 4%

²⁾ Unaudited and at average rate for 2013

³⁾ At constant exchange rates, as at December 31, 2013

Business up for renewal in January: 71% of total SCOR Global P&C Treaty and Specialty Line premiums

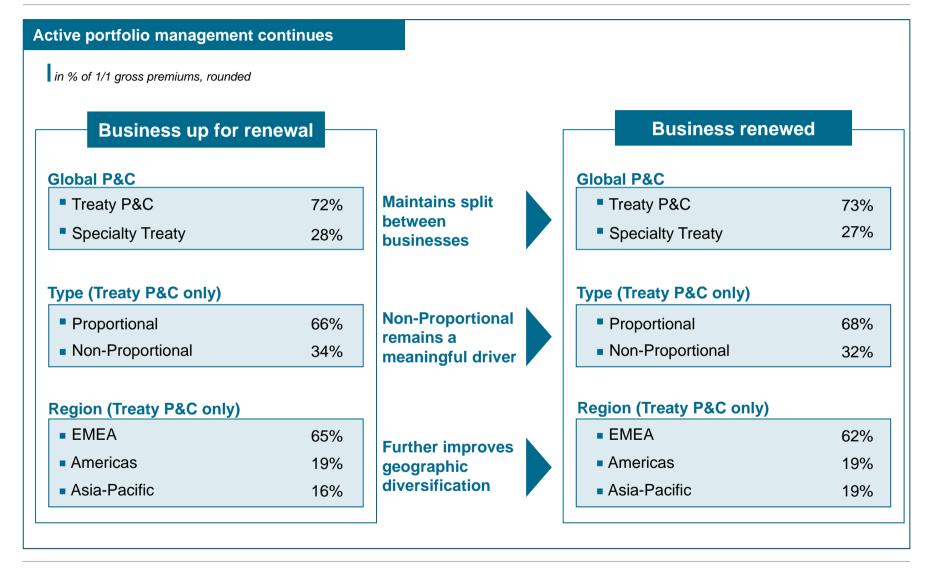




^{1) 2013} Underwriting Year premiums, based on exchange rates at 31/12/2013 (€ 4.8 billion based on exchange rates at 31/12/2012)

²⁾ Europe, Middle East and Africa

The structure of SCOR Global P&C's portfolio remains broadly stable

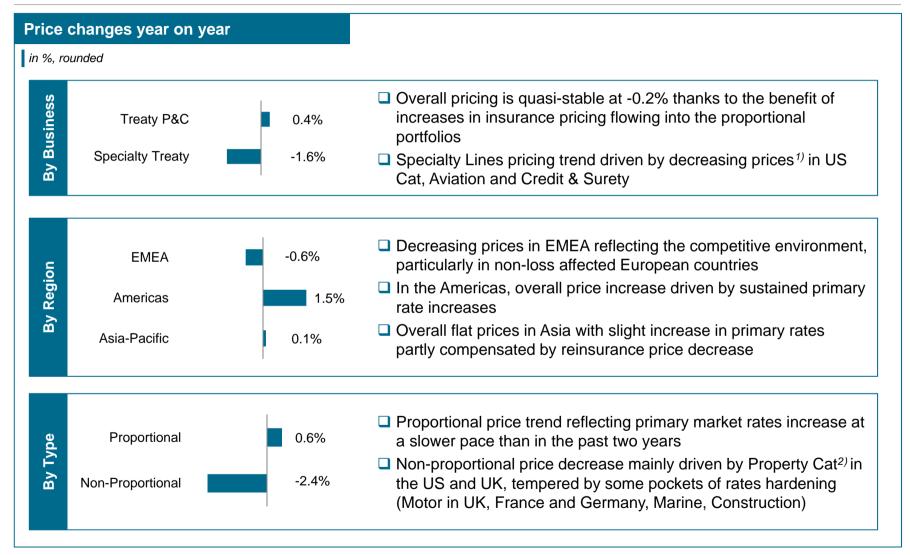




- 1 SCOR delivers solid 1/1 renewal results
- 2 Solid January renewal results in line with the "Optimal Dynamics" plan
 - 2.1 Treaty P&C
 - 2.2 Specialty Lines & Business Solutions
- 3 SCOR Global P&C 2014 Outlook



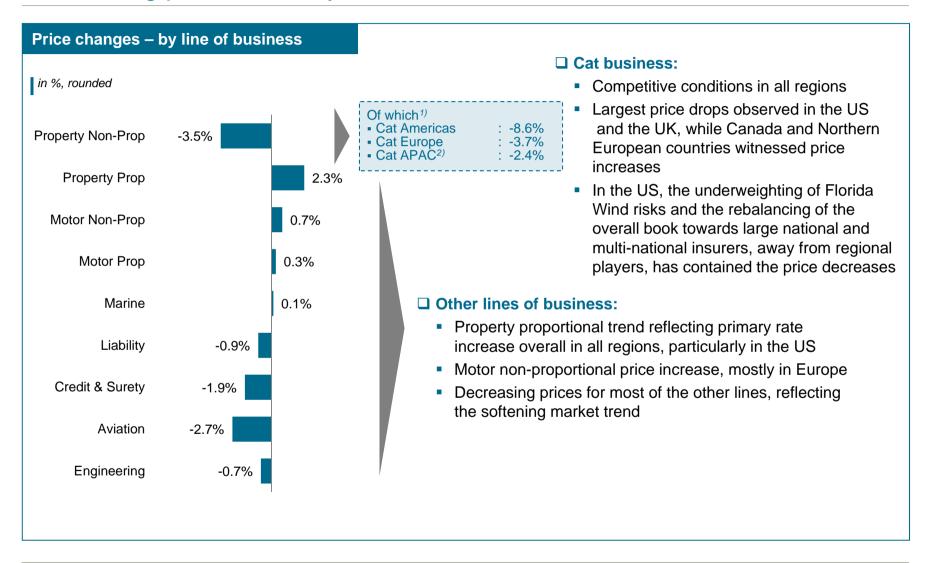
Overall risk adjusted pricing is quasi-stable, with primary insurance prices partly compensating reinsurance rates





 ^{-1.3%} for all Specialty Lines but US Cat
 -0.6% for all Non-Proportional but Property Cat

Contrasting price trends by line of business





¹⁾ Property Non-Prop also includes other Property XL business

²⁾ APAC: Asia Pacific

1 SCOR delivers solid 1/1 renewal results

2 Solid January renewal results in line with the "Optimal Dynamics" plan

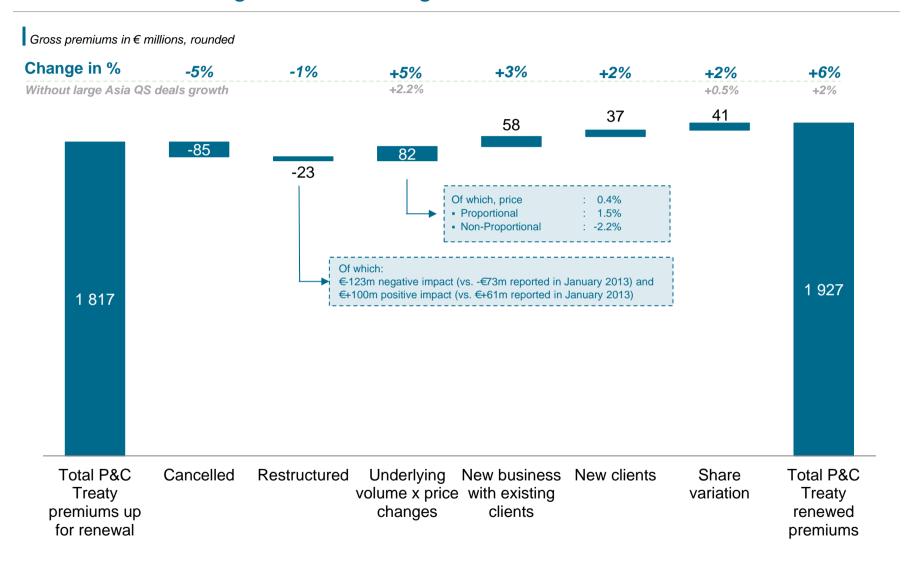
2.1 - Treaty P&C

2.2 - Specialty Lines & Business Solutions

SCOR Global P&C 2014 Outlook

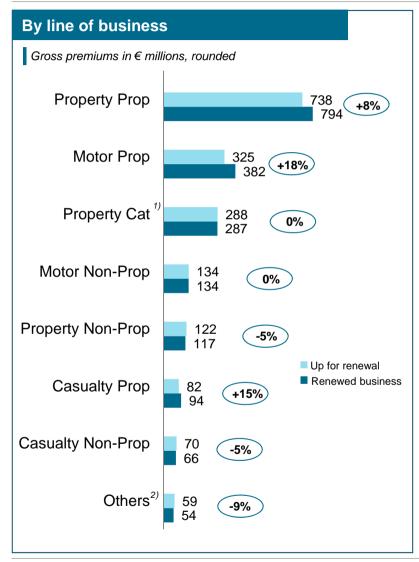


Treaty P&C: solid growth, combined with active portfolio management and successful handling of restructurings





Treaty P&C book: growth in selected areas...



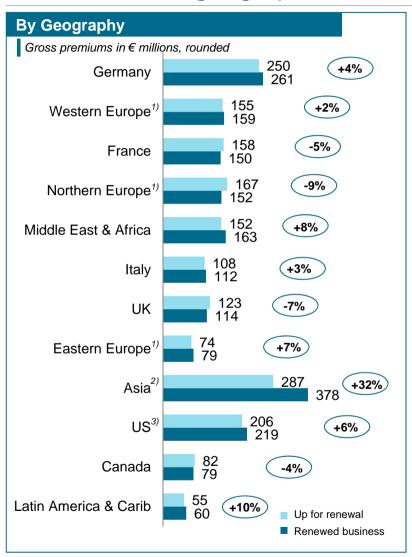
- Property Proportional: one of the main drivers of the Treaty P&C book growth with US, China, South Korea and Spain being key contributors
- Motor Proportional: significant growth coming from quota share deals in Asia; in other countries, the premium reductions due to programme restructuring was fully offset by new business or organic growth
- □ Property Cat: flat premiums as a consequence of the declining rates and some program restructurings compensated by increased premium volumes with some of the global clients
- Motor Non-Proportional: stable book despite a challenging renewal on the pricing side in France and UK (main portfolios to be renewed), with cancelled business or reduced shares when terms were not compatible with SGPC profitability targets
- □ Property Non-Proportional: decrease in premiums driven by the US regional book where pricing was below SGPC profitability standards, leading to cancelled programmes or reduced shares
- Casualty: growth driven by the Asian quota-share deals renewal and the beginning of the implementation of the US Casualty strategic initiative



Includes ~ € 16 million regional US Cat premiums renewed in 2014, underwritten by Specialty Treaty on behalf of Treaty P&C

²⁾ Includes Personal Accident, Special Risks and Workers' Compensation All numbers at constant exchange rates, as at December 31, 2013

...with a further geographical shift towards Asia



□ EMEA

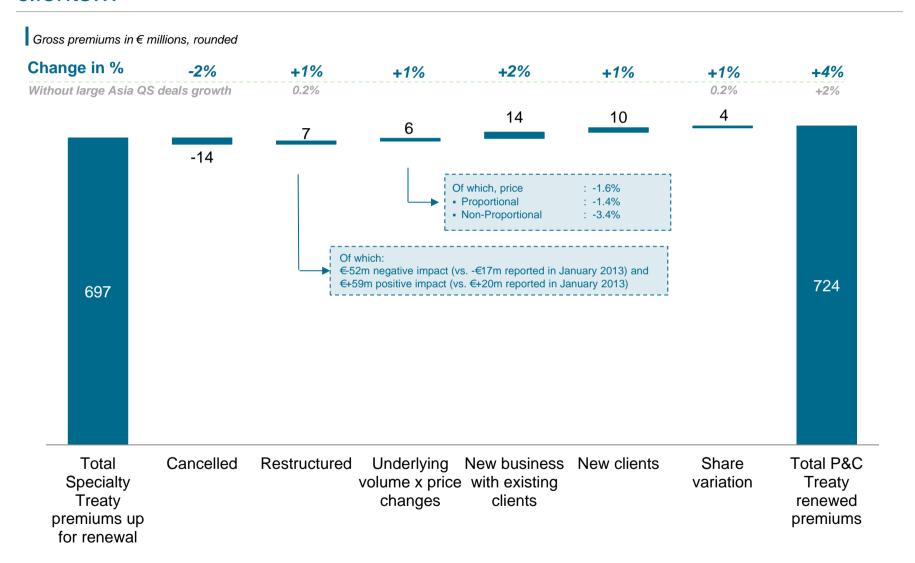
- Germany: meaningful growth with less pressure on cat than in other markets and increased volumes with selected cedants
- Western Europe: contrasted renewals, with good growth in Spain/Portugal, stability in Switzerland and decreasing premiums in Austria and Greece
- France: competitive market environment leading to portfolio management, combined with some clients reducing their cessions partly compensated by increased signed lines
- Northern Europe: area strongly affected by restructured or cancelled programs
- Middle East and Africa: premium growth in most of the countries, leveraging SGPC leading positions to obtain increased shares at favorable terms
- Italy: acquisition of new business and increased shares with existing clients
- **UK:** underwriting discipline in a challenging motor market
- Eastern Europe: renewed leads with key cedants and acquisition of new business more than compensating the anticipated reduced cessions from a large client
- Asia: strong growth of 32% supported by the renewal of the quota-share deals. Growing franchise with increased number of lead positions in this region
- Americas: growth in the US with continuous active portfolio management; repositioning in higher cat layers and reduced shares in Liability treaties in Canada



- 1 SCOR delivers solid 1/1 renewal results
- 2 Solid January renewal results in line with the "Optimal Dynamics" plan
 - 2.1 Treaty P&C
 - 2.2 Specialty Lines & Business Solutions
- 3 SCOR Global P&C 2014 Outlook

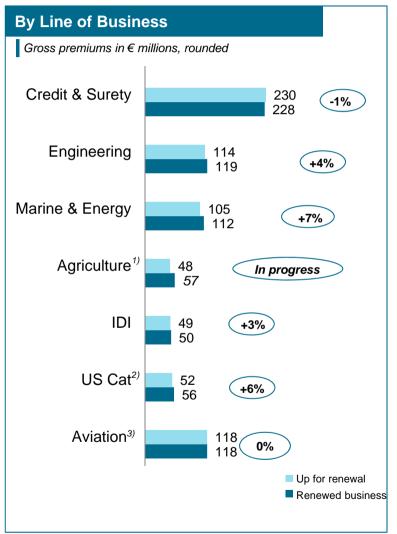


Specialty Treaty sustained premium growth from new and existing clients...





... while seeing a contrasting growth profile by Specialty Treaty segment



- □ Credit & Surety: premiums slightly decreasing due to the increased retention of some large cedants, partly compensated by new business written in the Americas and in Asia
- Engineering: disciplined market with growth driven by emerging markets
- Marine & Energy: growth mainly coming from non-proportional global program benefiting from better pricing and conditions than the domestic business
- Agriculture: still at an early stage in the renewals with China, France and Germany expected to be key markets; environment remains competitive with pricing under pressure in loss-free markets
- □ IDI (Inherent Defects Insurance): consolidation of SGPC position of market leader with new leads gained in EMEA
- US Cat: growth mainly driven by increased shares with global clients more than compensating the reduction on the regional book where several accounts have been terminated due to unsatisfactory pricing or structures
- Aviation: stable portfolio in a market experiencing another year of low loss activity combined with overcapacity and price reductions

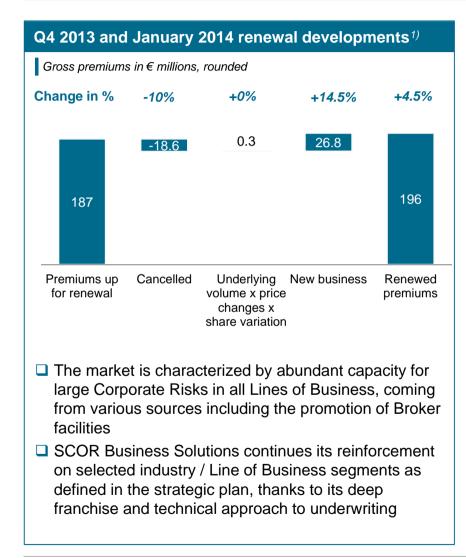


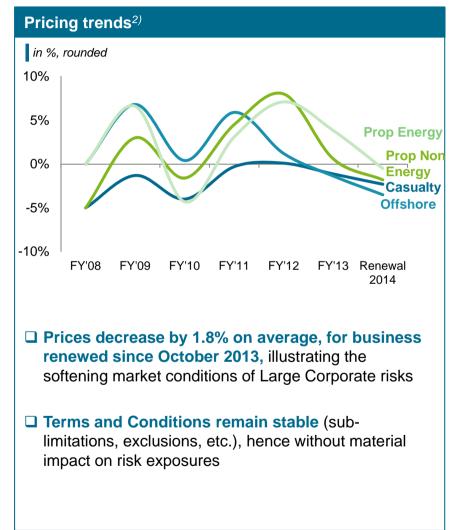
Includes ~ € 16 million regional US cat premiums renewed in 2014, underwritten by Specialty Treaty on behalf of Treaty P&C

³⁾ Including GAUM

All numbers at constant exchange rates, as at December 31, 2013

Business Solutions continues to reinforce its position in targeted industry segments and Lines of Business, as defined in the strategic plan







¹⁾ Sample of analyzed contracts with an inception date from October 1, 2013 to January 1, 2014

Weighted average annual pricing change
 All definitions can be found in the appendix
 All numbers at constant exchange rates, as at December 31, 2013
 All figures on this page are based on available information as at January 22, 2014

- 1 SCOR delivers solid 1/1 renewal results
- 2 Solid January renewal results in line with the "Optimal Dynamics" plan
- 3 SCOR Global P&C 2014 Outlook



SCOR Global P&C increases its footprint, benefiting from the tiering of the market and confirming its "Optimal Dynamics" plan assumptions

- ☐ January 2014 renewals largely confirm the trends identified well in advance by SGPC, and communicated as early as at Monte Carlo 2013
- ☐ In this environment, SCOR Global P&C is set to benefit from the "tiering" of the market: the diversification of its business platform is proving to be a key competitive advantage
- □ For 2013, Gross Written Premiums are expected to reach €4.85bn¹), a 4% increase compared to 2012, with exchange rates having an adverse impact.
 - At constant exchange rates, Gross Written Premiums would have grown by +8% between 2012 and 2013, compared with the assumption of a 6% growth indicated at the January 2013 renewals
- Looking ahead, SCOR Global P&C is confident in its ability to continue to increase its market position in this environment
- **□** Profitability:
 - 93%-94% Optimal Dynamics objective confirmed
 - 2014 net combined ratio expected to be in the targeted range
- ☐ Growth:
 - 2014 premiums are expected to reach around
 € 5 billion

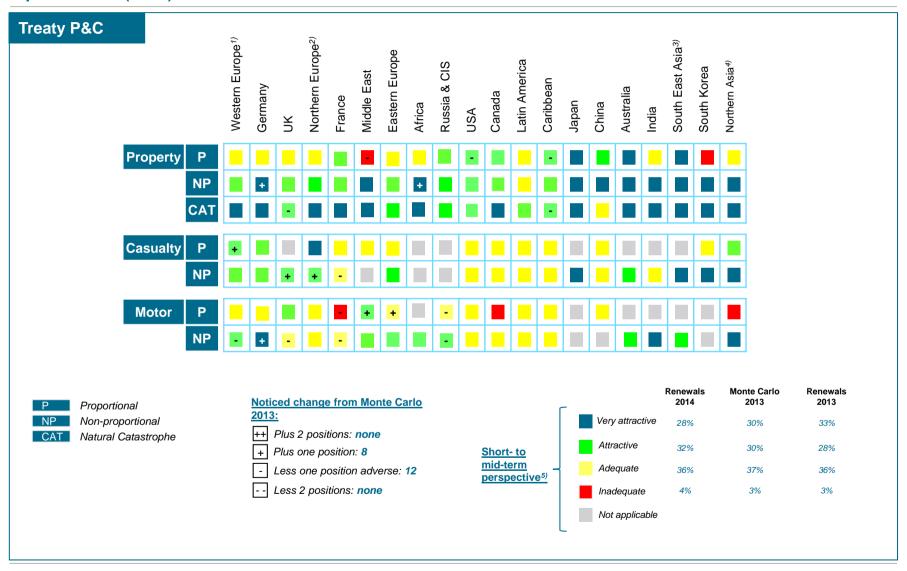
In € billions (rounded)	1/1 renewals	2014 full year estimates
Treaty P&C	1.9	
Specialty	0.7	4.4
Lloyd's	0.6	
Business Solutions	0.2	0.6
SCOR Global P&C	3.4	~5



Appendix



SCOR Global P&C's assessment of its potential in the segments where it operates (1/2)



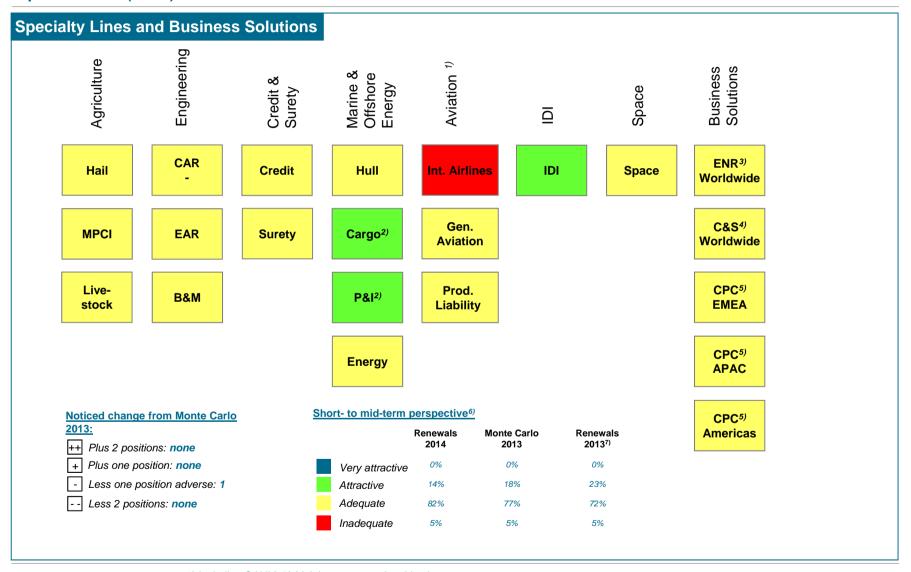


¹⁾ Western Europe: Austria, Cyprus, Greece, Italy, Malta, Portugal, Spain, Switzerland

²⁾ Northern Europe: Belgium, Luxembourg, The Netherlands, Scandinavia 3) South East Asia: Indonesia, Malaysia, Singapore, Thailand

⁴⁾ Northern Asia: Hong Kong, Philippines, Taiwan, Vietnam 5) i.e. within planning period

SCOR Global P&C's assessment of its potential in the segments where it operates (2/2)





¹⁾ Including GAUM; 2) Mainly non-proportional business

³⁾ Energy and Natural Resources Property & Casualty (Energy Onshore + Offshore & Mines & Power); 4) Construction and Specialties (Professional Indemnity & Captives protection; 5) Corporate Property & Casualty (large industrial & commercial risks) 6) i.e. within planning period; 7) Proforma figures based on the new segmentation of Business Solutions (change from 2 to 5 segments)

Definitions

B&M: Boiler & Machinery
Cancelled/restructured: client or SCOR decided to cancel the business/programmes and/or to change their programmes (e.g. from proportional to non-proportional)
CAR: Contractors All Risks
EAR: Erection All Risks
Gross written premiums: actual and estimated premiums, expressed using Calendar Year to Date average foreign exchange rates at each quarter reporting, to be received for the period from the ceding companies. Gross written premiums represent the turnover for the accounting period
IDI: Inherent Defects Insurance (Decennial)
MPCI: Multi Peril Crop Insurance
New business with existing clients: existing client decided to place new business/programs with SCOR (i.e. new to SCOR or new as such) and/or to change their programmes (e.g. from proportional to non-proportional)
P&I: Protection & Indemnity
Price change: "price change" defined as movement in price per unit of exposure. Therefore for most products, where the exposure unit is a monetary amount, the price movement is net of general inflation. By definition, changes in commissions are not considered as price changes
Share variation: client or SCOR decided to reduce or increase the share participation (e.g. SCOR increases share with client X from 10% to 20%)
Underlying volume x price changes: combined effect of variations in underlying primary volume, in exposures and/or in rates
Underwriting Ratio : on an underwriting year basis, the sum of the gross loss ratio and the acquisition cost ratio (cedant's commission and brokerage ratios)
Underwriting year premiums up for renewal: Treaty P&C and Specialty Treaty premiums for contracts up for renewal in January 2014, expressed at December 31, 2013 exchange rates
Underwriting year renewed premiums: Treaty P&C and Specialty Treaty premiums for contracts incepting in January 2014, expressed at December 31, 2013 exchange rates

